






Instructions

The Community Helper Cut-outs in this publication are meant to be used with the Careers Build a Community Lesson Plans for use in the Community Day event. For full instructions on their use, please visit <u>Imi.mt.gov/Portals/135/Publications/Career-Pubs/For Educators/CBaC-LessonPlans.pdf</u>.

Two ways to use the Community Helper cut-outs!



Make your Community Helper into a paper bag puppet for Community Day!



Step 1: Color your Community Helper.

Step 2: Cut them out from the page.

Step 3: Cut in half where the mouth is.

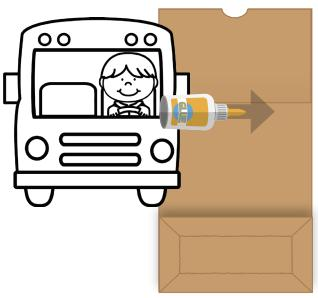
Step 4: Glue the top half above the bottom flap of a folded paper lunch bag.

Step 5: Glue the bottom half below the first half, onto the side of the bag rather than the bottom flap.

Step 6: Let glue dry.

Stand-ups!

Make your Community Helper into a stand-up tool holder for Community Day!



Step 1: Color your Community Helper.

Step 2: Cut them out from the page.

Step 3: Glue your helper to the side of a folded paper lunch bag.

Step 4: Let glue dry.

Step 5: Participate in Community Day by filling the bag with tools used by your helper!

Step 7: Participate in Community Day!

Table of Contents

Instructions	2
Accountant	4
Architect	6
Artist	8
Astronaut	10
Baker	12
Banker	14
Bus Driver	16
Cashier	18
Caterer	20
Chef	22
Childcare Worker	24
Coach	26
Computer Programmer	28
Construction	30
Worker	30
Crossing Guard	32
Dentist	34
Detective	36
Doctor	38
Engineer	40
Farmer	42
Firefighter	44
Flight Attendant	46
Forest Ranger	48
Gardener	50
Geologist	52
Grocer	54
Hairstylist	56


58
60
62
64
66
68
70
72
74
76
78
80
82
84
86
88
90
92
94
96
98
100
102
104
106
108
110
112
114




Accountant



Architect









Artist





Artist












Banker




Banker



Bus Driver



Bus Driver




Cashier



Cashier




Caterer







Chef




Childcare Worker






Coach



Coach



Computer Programmer




Computer Programmer








Crossing Guard






Dentist










Doctor




Doctor



Engineer



Engineer



Farmer




Farmer











Flight Attendant















Geologist



Geologist




Grocer




Grocer











Janitor




Janitor












Lawyer



Lawyer



Librarian



Librarian




















Meteorologist



Meteorologist










Music Conductor



Music Conductor



Musician




Musician



Nurse



Nurse




Painter




Painter















Photographer



Photographer









Plumber



Plumber







Receptionist




Receptionist







Reporter




Scientist



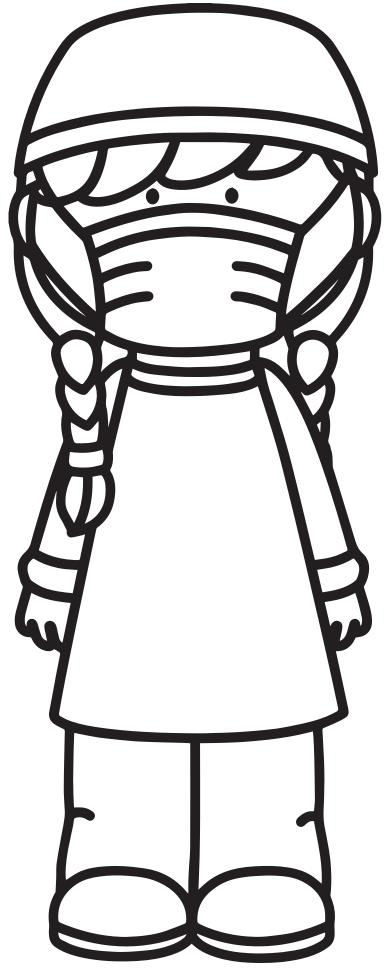
Scientist












Taxi Driver




Taxi Driver



Teacher



Teacher

















Research and Analysis Bureau

P. O. Box 1728 Helena, MT 59624-1728 Phone: (406) 444-4200 <u>www.lmi.mt.gov</u>

60 copies of this public document were produced at an estimated cost of \$1.89 per copy, for a total of \$113.59, which includes \$113.59 for printing and \$0.00 for distribution.